


# Nid Previous Year Papers Free Download Material by Mosaic Institute of Design

1



#### MOSAIC - INDIA'S NO. 1 IN NID PREPARATIONS



#### **NID BOOKS**

printed study material, doorstep delivery across india



#### NID E-BOOKS instant downloads, saves delivery time, light on your pocket



#### **NID VIDEOS**

24X7 access, pause-rewind-relearn, study anywhere-anytime



#### NID ONLINE TEST test your preparations, instant results, detailed answer key



**Collected by www.mosaicdesigns.in** Classroom, Postal, Online Coaching for NID, NIFT, NATA, CEPT, JEE Main Paper 2 entrance





## MORE TO EXPLORE

#### NID EXAMS

admissions, pattern, date, schedule, details

#### NID SYLLABUS

exam pattern, course content

#### NID STUDY MATERIAL

*full, combo, mini, instant, test series pack* 

#### **ABOUT NID**

about exam, website, contact info

#### **NID FORMS**

fees, admit card, important dates, test centres

#### NID ELIGIBILITY

admission criteria, qualification

#### NID VIDEO COACHING

narrations, illustrations rich animations,

#### NID CRASH COURSES

schedule, duration, contents, details




**Collected by www.mosaicdesigns.in** Classroom, Postal, Online Coaching for NID, NIFT, NATA, CEPT, JEE Main Paper 2 entrance



#### IF YOU ARE UNABLE TO WATCH THE VIDEO BELOW

### CLICK HERE!





#### NID 2011 - 2012

Q4C. Given below is a tribal wall painting of India. Write in your own words the activity that is taking place. Give names to the main characters in the painting and describe his/her involvement in the activity. Can you relate the activity to present times, if yes, then write down an example explaining it. [05 marks]



NATIONAL INSTITUTE OF DESIGN | GDPD | DESIGN APTITUDE TEST/2011.12

PAGE 9 OF 12

#### Collected by www.mosaicdesigns.in

Classroom, Postal, Online Coaching for NID, NIFT, NATA, CEPT, JEE Main Paper 2 entrance





Q5. Choose any two of the following images, and do as instructed in the space provided on the facing page:

[15 marks]

- 1. Draw the two images in the correct scale, with respect to each other
- 2. Fill in the details of the two images
- 3. In the same space, draw the environment around these two images











PAGE 10 OF 12

NATIONAL INSTITUTE OF DESIGN | GDPD | DESIGN APTITUDE TEST/2011.12



#### Drawing Instructions:

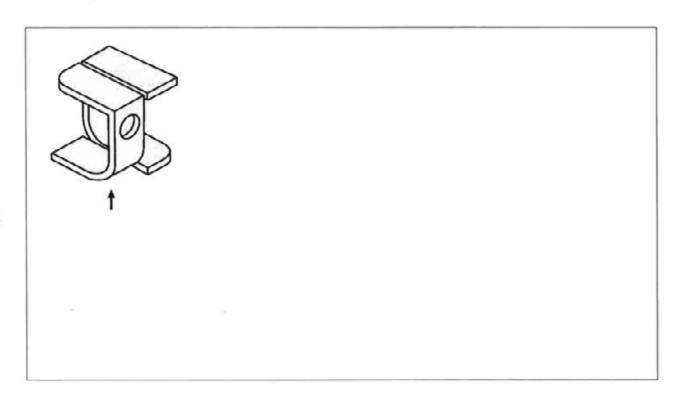
- 1. Use black pencil only.
- 2. No tracing, shading, colour or use of geometrical instruments is permitted.
- 3. You can draw in either a vertical or a horizontal orientation.

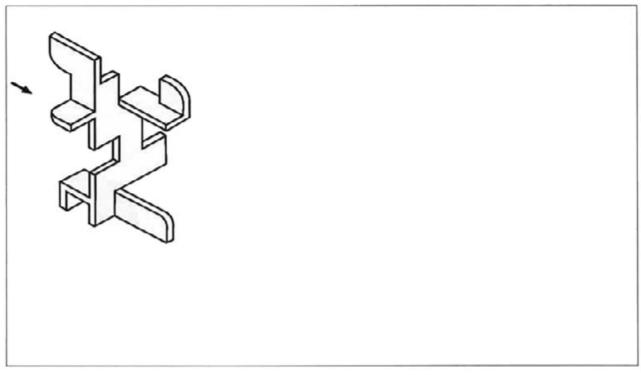
NATIONAL INSTITUTE OF DESIGN | GDPD | DESIGN APTITUDE TEST/2011.12

PAGE 11 OF 12



Q6. Given below are two objects. Imagine you are seeing the object from the direction of the given arrow. Now draw both the objects in the space given, as seen by you. Use line drawing only.
[2x10=20 marks]





PAGE 12 OF 12

NATIONAL INSTITUTE OF DESIGN | GOPD | DESIGN APTITUDE TEST/2011.12



Disclaimer: The paper given above contains only a part of the full test. The questions are shared for the students' community in the larger public interest, which should be used for reference only. The number of questions & paper style of exam may vary from year to year. For latest updates regarding the test please visit the respective websites that authenticate the information to check for any such changes taking place.

# Mosaic Institute Of Design



71, Sardar Centre, Vastrapur, Ahmedabad 9033082625, 9824083847 www.mosaicdesigns.in